

# **Iris Recognition Using Machine Learning Techniques**

<sup>1</sup>G. V. Hema, <sup>2</sup>D. Jeevana Jyothi

<sup>12</sup>Assistant Professor Department Of CSE CVRT Engineering college, Tadipatri

#### **ABSTRACT**

One of the main results of the validation system is based on the fingerprint based iris recognition system and respective technology. The entire biometric process is very much authentic and unique than the other types of recognition system and validation process. This has provided innovative ideas in the daily lives of human beings. The multimodal biometric process has generally applied various types of applications for properly dealing with the appropriate and most significant limitations of the "unimodal biometric system". The entire process has been generally included with the proper sensitivity of noise, the population coverage areas, variability cases of the inter class and intra class issues, vulnerability cases of possible hacking and the non universality criteria. The entire research paper has been mainly focused on the deep learning oriented machine learning system. The fingerprint based iris recognition system to do the proper validation of human beings has been mainly done by convolutional neural network (CNN) technique. In the existing data validation process, the iris recognition system has been mainly done with respect to the "high security protection system with

actual fingerprints". The entire paper has been briefly elaborated on the best uniqueness, reliability process and the proper "validity of the iris biometric validation system" for the actual purpose of the person identification.

#### I. **INTRODUCTION**

#### 1.1. Introduction

The biometric process has been mainly used to recognize individual types of physical aspects and features. For this purpose, a tremendous amount of acknowledgement technologies have been generally provided with the actual fingerprint, iris procedures and voice acknowledgement. The biometric mainly deals with the proper technical and technological fields for the body controls and body dimensions. The authentication system is based on the appropriate biometric security system that has increased the actual importance within all countries. The used system has been shown the proper valid and best impressive performance based on all these procedures and aspects. For this purpose, the fingerprint is the only procedure for providing the proper security techniques to provide the true uniqueness and the strong privacy properties of the entire system. The exceptional fingerprint assurance or the proper kind of imprint approval has been mainly insinuating the automated methods and procedures to ensure similarity between the two people fingerprints. The

ISSN: 0374-8588

entire chapter has been generally provided with the actual purpose of the fundamental research that is overall dependent on the research objectives and respective research questions. In this chapter, the research framework of the entire study has also been provided. The fundamental research has described all the factors that are responsible for this recognition process.

#### II. LITERATURE REVIEW

ગજરાત સંશોધન મંડળને ત્રૈમાસિ

The literature review chapter has been mainly provided with a detailed description of the various problems and different types of recognition aspects that has been mainly associated with the entire area of the research study. The fundamental research has been conducted with the help of the different types of research notes of different authors and researchers. The entire process is also evaluated by the brief description of the research from the different online articles, journals and various websites. The fundamental research has been conducted with respect to the in-depth analysis process of the entire validation based recognition system. Including all of these, this particular chapter has also demonstrated the particular models and theories of the proposed topic for evaluating the entire description process. In this part, there are also described the literature gaps that are generally missing in the existing research notes of various authors.

According to the author Alrahawe (2018), a biometric system is one of the safest ways to work with the digital world. Since biometrics such as fingerprints, face, and iris recognition are different for different persons, these are safer compared to any other processes to secure confidential data (Alrahawe, 2018). However, in the olden days, there was a lack of technology for which there was less security provided for any confidential information. With the advancement in technology in recent times, biometric security has been an integral part of any system. Moreover, the author states that these kinds of processes for security in digitalization have become error-free, for which this system is getting implemented in the latest systems (Singh & Kant, 2021). Due to minor errors in the system, this is pretty reliable for security purposes. The biometric system has used various types of recognition processes, among which it also uses the finger-knuckle recognition system.

According to the author Elhoseny (2018), there was a unimodal system for identification and verification processes. However, through the unimodal system, the accuracy was not fully maintained since it failed to meet the proper decision-making criteria. It was found that there was a significant amount of reduction in accuracy while using the unimodal system for verification (Elhoseny, 2018). Thus the multimodal system was introduced. As the multimodal system uses fusion technology, the overall accuracy from the verification was achieved. While comparing the different sorts of modalities, fingerprint and iris always have the highest distinctiveness and permanence. Moreover, they are cost-efficient too, and the speed is relatively higher when compared to any other modalities. While the unimodal system was not totally involved in the

#### Journal of The Gujarat Research Society

decision making concept, the multimodal system covers four different tasks such as acquisition, extracting the feature from the modalities, matching with the actual one and then providing the decisions (La, 2021). The unimodal systems are also used in many cases where less security can be helpful. But for high-security purposes and the sectors that deal with massive amounts of confidential data require multimodal systems.

According to the author Adamu (2019), the biometric system has been dealt with the particular types of the technical and technological field and department for controlling the entire body dimensioning process. The process has also been stated to have different types of metrics that are directly related to the proper characteristics of the human being (Adamu, 2019). Biometric verification has mainly proposed various types of processors as the accurate method for accessing the complete human body control and human process control. The system has generally dealt with the proper identification and measurement of the individual's process for correctly clustering the various techniques under proper investigation (Regouid *et al.*, 2019). The biometric process is the most unique and contains valuable features and factors to describe all the entities. This particular technology is an excellent addition to the best innovation, and it is very much helpful and necessary for the higher quality business cases that are mainly faced by different types of massive data violation processes. Biometric recognition is a valid and reliable method to verify the real personality of the living person that is totally dependent on physiological qualities and social qualities (Naika, 2018). All these kinds of assumptions are basically constant and irreversible processes without noticeable stress (academia.edu, 2019).

According to the author Garg & Gupta (2017), iris recognition has been mainly considered as the popular types of biometric methods for the purpose of the human identification procedures and verification stages. This particular method is mainly used for the purpose of the unique characteristics and unique features and aspects that have been mainly used to show the dissimilarity between all persons with respect to the security purpose. The entire study has proposed the multi algorithmic characteristics for the proper types of extraction techniques in the case of the personal iris recognition process. The ultimate localization and the segmentation technologies are used with respect to the circular transformation process (Garg & Gupta, 2017). The process can be used for isolating the iris from the entire human body for detecting the particular noise. With the various types of factors, the investigation process should be quickly done with respect to the specific angles, ergonomic aspects and features, and various types of mental viewpoints of the customer. The entire has been enhanced for the case of the best impression of the particular impression of the client based on the proper convenience stages of the specific biometrics. These specific factors have been compromised with the proper adequacy level and the best effectiveness on the concentration process (Nelufule & de Kock, 2020). The



ergonomic features have been mainly considered various types of physical attributes and psychological attributes of the clients, such as availability, affordability (academia.edu, 2017).

With respect to the research note of the author Gogate & Azad (2021), the biometric oriented individual identification process has been mainly observed like the practical and particular necessary techniques. All the techniques are mainly used for the automatic working process and working performance with the high quality of the confidence levels for proper identification of the person (Gogate & Azad, 2021). The multimodal oriented biometric system has been mainly consolidated with proper access with respect to the respective biometric modality sources by the actual evidence. This particular system has used different types of technologies for properly overcoming the various types of issues and challenges based on the combination of the various types of informative data under the same identity process (Oyeniran & Oyeniyi, 2019). In this case, all the ethical issues have been mainly done with respect to the proper acceptance of the fingerprint method for validation of the system to enhance the complete security and privacy based networking system to increase the validity rates. The facial acknowledgement process and administration oriented various types of issues can be easily solved by the uniqueness of the entire process and specific characteristics of the fingerprint-based iris recognition process. The entire type of recognition system can be done quickly with the help of the "convolution neural networks (CNN)" (Wang et al. 2018).

# III. SYSTEM ANALYSIS AND DESIGN

#### **EXISTING SYSTEM**

The process of encoding and processing an individual's irises requires a large number of new calculations. When it comes to built frameworks and calculations, almost always only superior is guaranteed. However, neither of the computations has been subjected to extensive testing due to the lack of publicly available large-scale and even medium-size databases. The largest collection of infrared frontal iris images is now available online. Two notable solutions to the calculation testing problem in the lack of data.

#### • Disadvantages:

Errors are probable due to hazy iris images and the fact that segmentation and noise detection are handled in separate processes.

#### PROPOSED SYSTEM

For this project, we are using the CASIA IRIS dataset, which contains photos of 108 people, to train a CNN model that may be used to predict or detect people based on their IRIS. To train a CNN model, we are using the IRIS features extracted from eye pictures by the HoughnCircles technique.



#### **Advantages:**

The algorithm has good clustering, as shown by theoretical analysis and comprehensive experimental findings.

#### IV. SYSTEM ARCHITECTURE

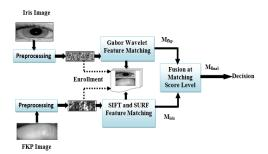


Figure 4: Architecture for fingerprint recognition method

#### V. MODULES

## **Upload Iris dataset**

This section is for integrating the Iris dataset into the program.

#### **Preparing the Data**

When a dataset is preprocessed with this module, it is ready for further analysis.

#### **Purpose:** Feature Extraction

In this step, information is divided into two categories: training data and test data. Data, for instance, might be split into a "training" set and a "test" set with a 70%:30% split.

#### **Synthesis of Models**

As for the language used to actualize the strategy, it would be Python. Theano and tensorflow, two Python packages, are very potent for any given deep learning model. Indirectly constructing a model from these libraries, however, is challenging. That's why we utilize Keras and tensorflow as our backend library to make the model as precise as possible. Keras's sequential model includes components referred to as CNN layers. To improve the model's accuracy, these layers perform indepth processing of the data by analyzing various patterns that emerge in the dataset. In the next step, the data are fed into the selected model to be trained.

#### Construction of a Convolutional Neural Network Model

Using this component, a CNN Model can be constructed for testing and training purposes.

#### **Graph of Accuracy and Error**

By doing so, we may compare the efficiency of different deep learning methods with that of feature extraction algorithms in a graphical format.

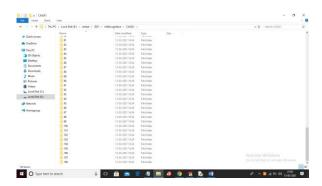
### **Iris Recognition Test Image Upload**

With this feature, users can put an image through its paces by uploading it for testing and subsequent recognition by the software.

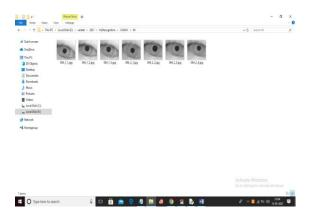
#### VI. SCREEN SHOTS

Iris Recognition using Machine Learning Technique

In this project to recognize person from IRIS we are using CASIA IRIS dataset which contains images from 108 peoples and by using this dataset we are training CNN model and then we can use this CNN model to predict/recognize persons. To train CNN model we are extracting IRIS features by using HoughCircles algorithm which extract IRIS circle from eye images. Below screen shots showing dataset with person id and this dataset saved inside 'CASIA1' folder



In above screen we have IRIS images from 108 peoples and just go inside any folder to get that person IRIS images like below screen



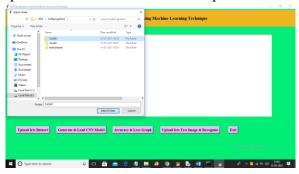
#### **SCREEN SHOTS**

To run project double click on 'run.bat' file to get below screen

# Journal of The Gujarat Research Society



In above screen click on 'Upload Iris Dataset' button and upload dataset folder



In above screen selecting and uploading 'CASIA1' folder and then click on 'Select Folder' button to load dataset and to get below screen

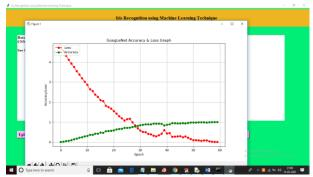
Ø 20	₱ Into Recognition using Machine Learning Technique		– o	×
	Iris Recognition using Machine Learn	ing Technique		
	Downless 2023 find Recognition CASEAT Install			
	Epinal felt Delever   Generate & Load CNN Model   Accessive & Loss Graph   Epinal felt	Text Image & Recognite Exit  Account Visition 1	Weston	
=	🖽 🔾 Type here to search 👃 🖾 💼 🙍 🧶 🧸 👼 🧖	to or 2s 2 ∧ fs 🛜 🔤 🔢 🍕	2146 13-03-202	

In above screen dataset loaded and now click on 'Generate & Load CNN Model' button to generate CNN model from loaded dataset

his Recognition using Machine Learning Technique —	σ	×			
Iris Recognition using Machine Learning Technique					
December available told 400 this Steeper from 100 CNN Model Production december 2 100 d.  See Black Cannada to vice CNN layers					
Tybod Distribution   Commit & Lord CNN Model   Acommy & Lord Cong   Cybod Distribution   Tail	notous 2947				

# Journal of The Gujarat Research Society

In above screen 683 images loaded from different 108 peoples and we got it prediction accuracy as 100%. Now model is ready and now click on 'Accuracy & Loss Graph' button to get below graph



In above graph red line represents CNN model loss value and we can see at first iteration loss was more than 4% and when epoch increases then LOSS value reduce to 0 and green line represents accuracy and at first iteration accuracy was 0% and when epoch/iterations of model increases then accuracy reached to 100% and in above graph x-axis represents EPOCH and y-axis represents accuracy and loss values. Now click on 'Upload Iris Test Image & Recognize' button and upload any test image and then CNN will recognize person ID from that IRIS image. If you want you can upload test image from CASIA folder also and you will see prediction will be 100% correct



In above screen selecting and uploading 'b.jpg' file and then click on 'Open' button to get below screen



In above screen from uploaded image we extract IRIS features which is displaying in first image and then this image feeds to CNN and then CNN predicted that IRIS belong to person ID 15.



Now I will upload one image from CASIA folder and then test whether CNN will predict correctly or not



In above screen from CASIA folder I am uploading IRIS of person ID 38 and then click 'Open' button to get below result



In above screen CNN predicted ID is 38 which is 100% correct

#### VII. CONCLUSION

This work proposes a machine learning-based method for iris recognition using photos taken with a smartphone. The results shown above demonstrate that machine learning techniques are competitive with, and in some cases superior to, state-of-the-art methods when applied to iris photos collected in the visible spectrum using a smartphone. Still, precision can be enhanced. We also found that proper segmentation is a key factor in precision. Therefore, various powerful methods may be used to enhance the segmentation outcome. We aimed for simplicity by using only standard techniques for identifying and separating groups. This was done with their straightforward implementation in mind. The high quality of the cameras found in today's smartphones bodes well for the overall recognition system, which might be used for identification, security, and recognition. There is already a functional iris scanner embedded into Samsung devices. A cloud-based server that facilitates the transmission of iris data through mobile device is our next order of business. The transmitted information will be matched and confirmed by a classifier that runs on the server. That's why it's possible to create a comprehensive security system utilizing only the smartphones.



# **REFERENCES**

- [1] J. Daugman, "How iris recognition works.," in IEEE Transactions on circuits and systems for video technology, 2004.
- [2] M. Trokielewicz, "Iris Recognition with a Database of Iris Recognition with a Database of Iris Images Obtained in Visible Light Using Smartphone Camera," in The IEEE International Conference on Identity, Security and Behavior Analysis (ISBA 2016), Sendai, Japan, 2016/02.
- [3] M. D. Marsico, A. Petrosino and S. Ricciardi, "Iris recognition through machine learning techniques: A survey," Pattern Recognition Letters, vol. 82, pp. 106-115, 2016.
- [4] K. B. Raja, R. Raghavendra and C. Busch, "features, Smartphone based robust iris recognition in visible spectrum using clustered k-means," in Biometric Measurements and Systems for Security and Medical Applications (BIOMS) Proceedings, 2014 IEEE Workshop on, IEEE, 2014, pp. 15-21.
- [5] H. Proença and L. A. Alexandre, "{UBIRIS}: A noisy iris image database," in 13th International Conference on Image Analysis and Processing ICIAP 2005, Cagliari, Italy, Springer, 2005, pp. 970-977.
- [6] H. Proenca, S. Filipe, R. Santos, J. Oliveira and L. A. Alexandre, "The {UBIRIS.v2}: A Database of Visible Wavelength Images Captured OnThe-Move and At-A-Distance," IEEE Trans. PAMI, vol. 32, pp. 1529- 1535, 2010.
- [7] M. D. Marsico, M. Nappi, D. Riccio and H. Wechslerd, "Mobile Iris Challenge Evaluation (MICHE)-I, biometric iris dataset and protocols," Pattern Recognition Letters, vol. 57, pp. 17-23, 2015.
- [8] H. Proenca and L. A. Alexandre, "The NICE. I: noisy iris challenge evaluation-part I," in Biometrics: Theory, Applications, and Systems, IEEE, 2007, pp. 1-4.
- [9] G. Santos, M. V. Bernardo, H. Proenca and P. T. Fiadeiro, "Iris Recognition: Preliminary Assessment about the Discriminating Capacity of Visible Wavelength Data," in 2010 IEEE International Symposium on Multimedia, IEEE, 2010, pp. 324-329.