

A Critical Review on Herbal Drug Loaded into Pharmaceutical Carrier Techniques

Rahul Arora Department Of Pharmacy Teerthanker Mahaveer University, Moradabad, Uttar Pradesh, India

ABSTRACT: The herbal drug is molded in nano carriers to boost growing interest in a pharmaceutical era for various fields in sort to amplify therapeutic worth. Nowadays, a promising interest has been developed in nanotechnology using herbal medicines as core material to provoke its activity on the target site. By administering herbal medicine in the nano-size form, there are chances for improving the bioavailability, binding receptor selectivity due to higher active surface energy thereby enhancing the effectiveness and safety of the active entity. In the last few decades, formulations with nano-sized herbal active ingredients have emerged as nano-phyto medicines owing to its wide range of interest and effectiveness because of its unique nature. Nanonized drug delivery structure of herbal drug has an approaching outlook for getting bigger the doings and overcome problems associated with plant medicine. The current review will focus on nanoparticles, herbal drug-loading techniques, herbal nano formulations, and applications in various fields. We conclude that by formulating herbal drug in nano carriers would be a promising guide for the progress of core remedy and will act as a promising proposal for many pathological conditions.

KEYWORDS: Carriers, Drug, Herbal, Medicines, Nanoparticles.

INTRODUCTION

A particle or nanoparticle of nano size is a wide class of materials containing particulate matter which is not as large as 100 nm. It is a well-known research area of this century and has a wide range of groundbreaking developments in the nanotechnology field, such as treatment, monitoring, diagnosis, and control of biological systems[1].

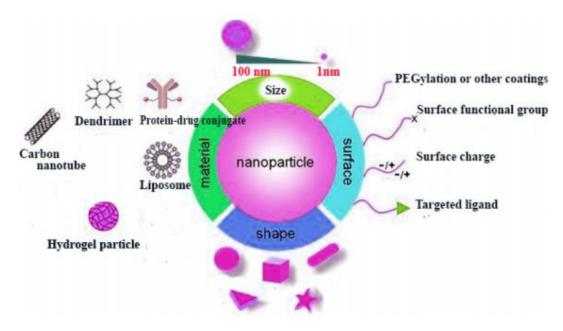


Figure 1: Illustrates the nanoparticles[2].



Nanoparticles or nano materials have gained substantial advancements in nanotechnology due to their tuneable physiochemical and biological effectiveness over their counterparts. Non-specific, lack of solubility and inability to penetrate the cells that give nanoparticles a great opportunity to play significant roles are the main drawbacks of conventional nanoparticles. Since ancient times, herbal medicines have been used widely throughout the world. Herbal preparations are used in India for herbal medicines or conventional treatment systems such as Siddha and Ayurveda. Today, as their effects are known and side effects are very negligible, herbal medicines are in a leading role in the pharmaceutical industry[3].

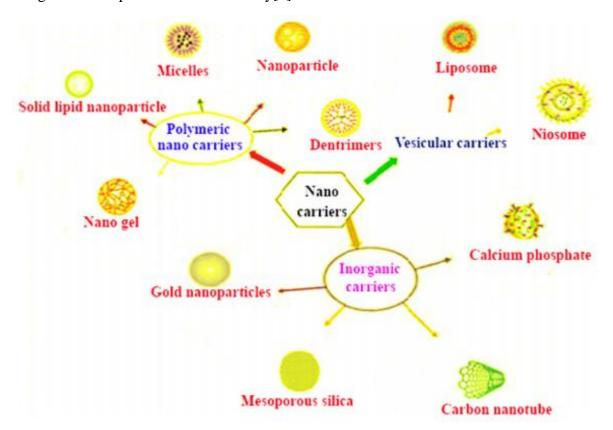


Figure 2: Illustrates the Nanocarriers[4].

In addition, contrast to synthetic drugs, the herbal drug has a symmetrical system of interest in producing nanoparticles. Even though the herbal drug has enormous pharmacological actions toward many diseases, it has been shown an only limited effect on the human biological system due to their less kinetic performance such as low absorption, inability to cross lipid membrane, high molecular size and weight, or poorly absorbed, resulting in a reduction of bioavailability and efficacy over the biological system. Moreover, some of the extracts are not used clinically because of the abovementioned hinders[5]. Nanoparticles are categorised on the basis of several forms, such as material-based, size-based, surface-based, and shape-based forms. The classification of nanoparticles will be described based on the coating materials and ligand anchor over the nanoparticles and based on the usage for the study reason (Fig. 1). It is possible to narrowly distinguish nano carriers or nanostructure structures into organic and inorganic. By changing their composition or dimension, the physiochemical properties of these carriers can be tuned[6].



DISCUSSION

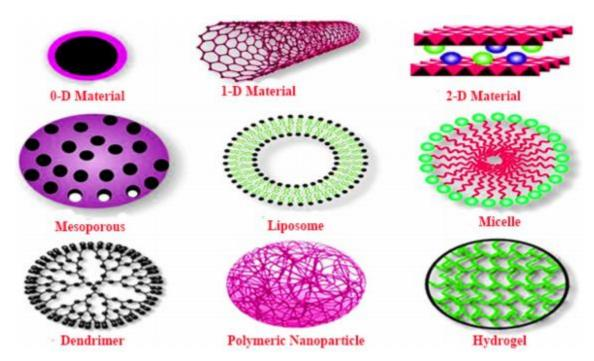


Figure 3: Depicts the types of nanoparticles[7].

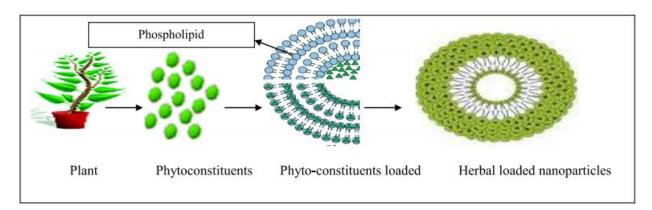


Figure 4: Depicts the types of herbal drug-loaded nanoparticles[8].

Due to its future potential and its special properties, a herbal substance with nano carriers has gained a lot of publicity with excitement in recent decades, rendering these materials indispensable in many areas of human operation. So nano herbal systems have a promising chance to increase the operation and solve the plant remedy-related dilemma. Until hitting the bloodstream, the operation of drugs would be ruined in the extremely acidic pH of the stomach or will be metabolized by the liver, the primary requirement of the herbal medication has nano carriers. Because of this lack of optimal quantity in the affected area, there would be no means of proving the therapeutic impact of the drug in order to advance the bioavailability and therapeutic action of the herbal drug molecule in the affected region, and to avoid the drug from the acidic environment,



the drug has been formulated using carriers. Figure 1 illustrates the Nanocarriers. Figure 2 illustrates the Nanocarriers. Figure 3 depicts the types of nanoparticles. Figure 4 depicts the types of herbal drug-loaded nanoparticles.

CONCLUSION

At present, nanoparticles have a highly desirable elevated region or a variety of biological applications. The above demonstrates that nano particulate systems have tremendous potential, being able to transform biologically active material that is poorly soluble, poorly absorbed, and labile into capable delivery drugs. A range of active constituents, enzymes, genes can enfold the foundation of this system and is characterised by an extended circulation time due to the hydrophilic covering that prevents the reticular-endothelial system from being identified. A deeper understanding of the dissimilar mechanisms of biological linkages and particle engineering is still needed to optimise this drug delivery system. In order to turn the perception of nanoparticle technology into a reasonable practical significance as the next phase of the drug delivery system, additional developments are needed.

REFERENCES

- [1] N. Yadav and A. Verma, "Pharmaceutical pellets: A versatile carrier for oral controlled delivery of drugs," *Indian Journal of Pharmaceutical Education and Research*. 2016, doi: 10.5530/ijper.50.3.27.
- [2] P. S. Patel, J. P. Raval, and H. V. Patel, "Review on the pharmaceutical applications of hot melt extruder," *Asian Journal of Pharmaceutical and Clinical Research*. 2010.
- [3] 6(1). http://doi.org/10.1186/s13613-015-0104-6 Deye, N., Vincent, F., Michel, P., Ehrmann, S., Da Silva, D., Piagnerelli, M., ... Laterre, P.-F. (2016). Changes in cardiac arrest patientsâ€TM temperature management after the 2013 "TTM― trial: Results from an international survey. Annals of Intensive *et al.*, "The natural health product-drug interaction screening tool: A scoping review," *Basic Clin. Pharmacol. Toxicol.*, 2014.
- [4] 6(1). http://doi.org/10.1186/s13613-015-0104-6 Deye, N., Vincent, F., Michel, P., Ehrmann, S., Da Silva, D., Piagnerelli, M., ... Laterre, P.-F. (2016). Changes in cardiac arrest patientsâ€TM temperature management after the 2013 â€∞TTM― trial: Results from an international survey. Annals of Intensive *et al.*, "Testing for potential interaction between phela, a herbal extract and cyclosporine, cyclophosphamide and dexamethasone," *Drug Metab. Rev.*, 2015.
- [5] E. N. Kumar and E. S. Kumar, "A Simple and Robust EVH Algorithm for Modern Mobile Heterogeneous Networks- A MATLAB Approach," 2013.
- [6] S. Kumar, A. Gupta, and A. Arya, *Triple Frequency S-Shaped Circularly Polarized Microstrip Antenna with Small Frequency-Ratio*. International Journal of Innovative Research in Computer and Communication Engineering (IJIRCCE)/ISSN(Online): 2320-9801, 2016.
- [7] S. Suresh, "In vitro cell culture models and its implications in drug discovery," *Pharm. Inf. Artic. http//pharmainfo.net/*, 2004.
- [8] 6(1). http://doi.org/10.1186/s13613-015-0104-6 Deye, N., Vincent, F., Michel, P., Ehrmann, S., Da Silva, D., Piagnerelli, M., ...Laterre, P.-F. (2016). Changes in cardiac arrest patientsâ€TM temperature management after the 2013 "TTM― trial: Results from an i *et al.*, "Prevalence and risk factors for prehypertension and hypertension Moroccan patients," *Pharmacoepidemiol. Drug Saf.*, 2013.